

ADDRESS: DARRANG COLLEGE, TEZPUR-784001, ASSAM, INDIA.

website-darrangcollege.ac.in email-darrangcollege@gmail.com phone-03712-220014, 225410

# DARRANG COLLEGE, TEZPUR ASSAM, INDIA

https://darrangcollege.ac.in e-mail: <u>darrangcollege@gmail.com</u>

REPORT ON

**Feedback of Alumni** 

**Analysis and Action Taken by the institution** 



Session 2022-2023

Submitted by

Principal & IQAC, Darrang College

## **Report on Feedback of Alumni**

### Session 2022-2023

## **Darrang college, Tezpur**

#### **Introduction:**

Effective feedback from Alumni helps the institution to upgrade the level of the college.

## **Objective:**

To collect the feedback from the alumni of Darrang college about the infrastructure, administration and college ambience and make necessary improvements

## **Methodology:**

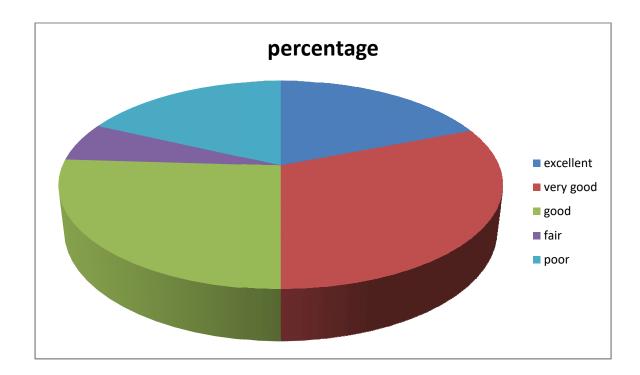
- Method: Descriptive survey method is applied for the study.
- Population: All the alumni of darrang college are the population of the study.
- Sample: 900 responses were received.
- Tools used: <u>http://forms.gle/JTHXb4EFSWYcbRWu7</u>

## Analysis and interpretation:

#### Table 1

Item			Responses			
	Excellent	Very Good	Good	Fair	Poor	Total
1	%	%	%	%	%	%
Admission procedure	19	31	26	6	18	100

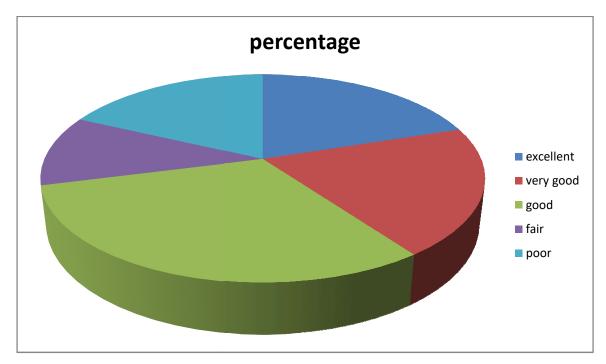




Item			Responses			
	Excellent	Very Good	Good	Fair	Poor	Total
2						
	%	%	%	%	%	%
Fee Structure						
	20	20	31	11	18	100

# Figure 2

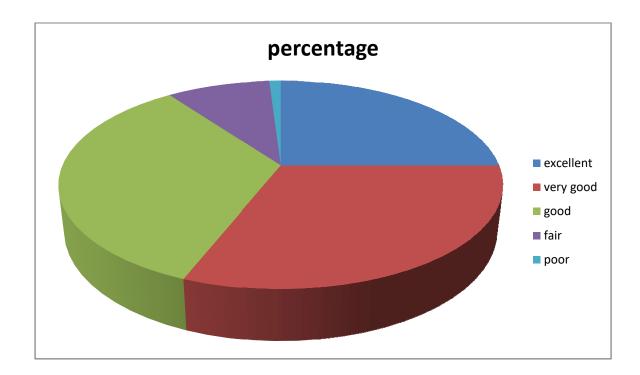
Graphical Representation of Table 2



#### Table 3

Item	Responses					
	Excellent	Very Good	Good	Fair	Poor	Total
3						
	%	%	%	%	%	%
College Ambience						
Ambience						
	25	31	34	9	1	100

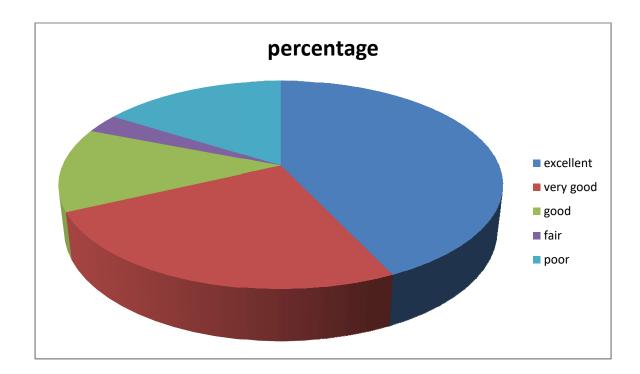




#### Table 4

Items			Responses			
	Excellent	Very Good	Good	Fair	Poor	Total
4						
	%	%	%	%	%	%
Environment of college						
	43	25	13	3	16	100

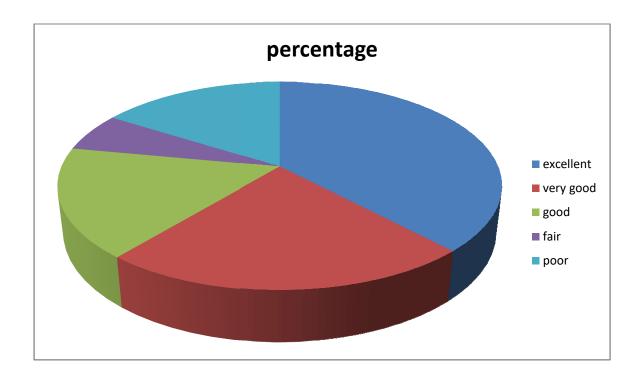




#### Table 5

Items		Responses					
	Excellent	Very Good	Good	Fair	Poor	Total	
5	%	%	%	%	%	%	
Faculty of the college	38	23	17	6	16	100	

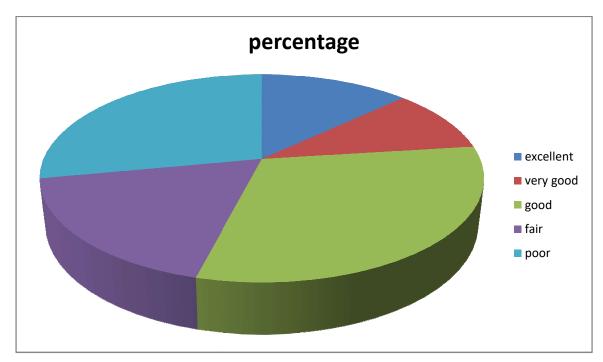




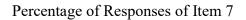
1 able b
----------

Items		Responses					
	Excellent	Very Good	Good	Fair	Poor	Total	
6	%	%	%	%	%	%	
Canteen Facilities	13	10	31	18	28	100	

## Figure 6







Items	Responses					
	Excellent	Very Good	Good	Fair	Poor	Total
7						
	%	%	%	%	%	%
Hostel Facilities						
						100
	6	22	27	24	21	100

Figure /
----------

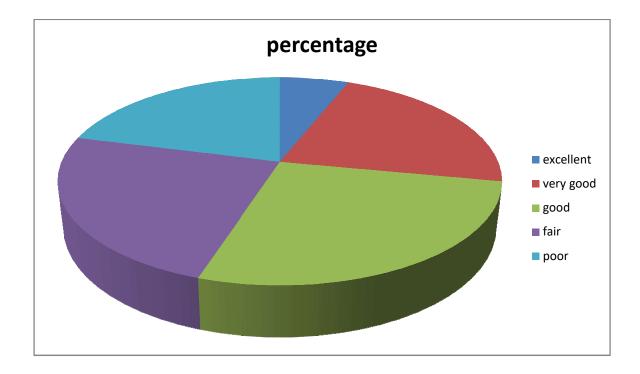
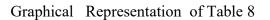


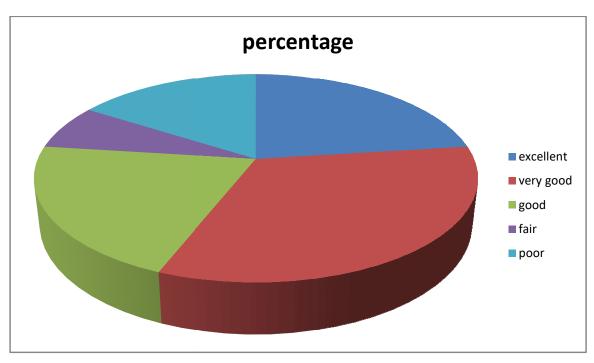
Table	8
-------	---

Percentage	of Responses	of Item 8
------------	--------------	-----------

Item	Responses							
	Excellent	Very Good	Good	Fair	Poor	Total		
8								
	%	%	%	%	%	%		
Infrastructure								
	23	33	21	7	16	100		







#### Table 9

Items		Responses							
	Excellent	Very Good	Good	Fair	Poor	Total			
9									
	%	%	%	%	%	%			
Laboratory Facilities									
	13	29	33	8	17	100			



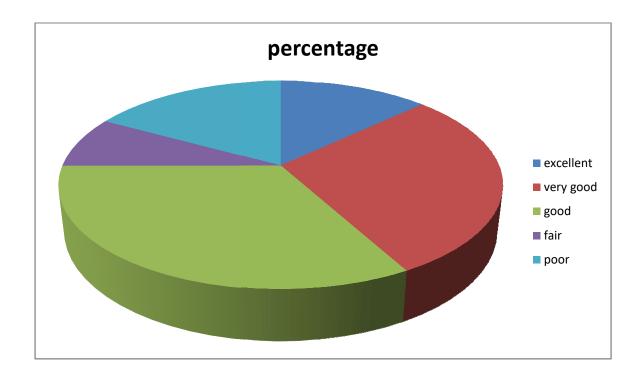
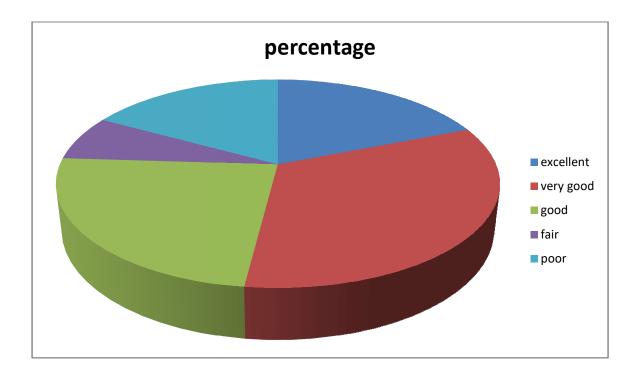


Table	10
-------	----

Percentage of Res	ponses of Item 10
-------------------	-------------------

Item		Responses									
	Excellent	Excellent Very Good Good Fair Poor Total									
10											
	%	%	%	%	%	%					
Library											
Resources											
	19	33	24	7	17	100					

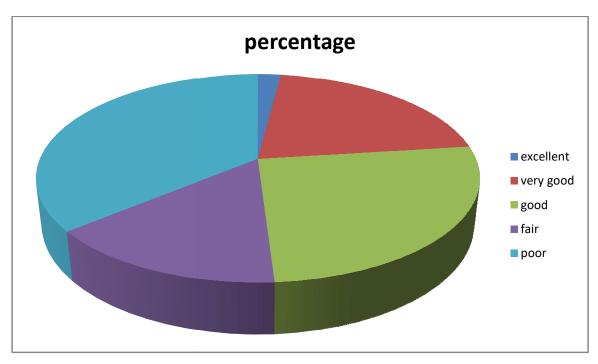




#### Table 11

Item	Responses										
	Excellent	Excellent Very Good Good Fair Poor Total									
11											
	%	%	%	%	%	%					
Training and placement											
	2	21	26	15	36	100					





#### Table 12

Item		Responses							
	Excellent	Very Good	Good	Fair	Poor	Total			
12	0/	0/	0/	0/	0/	0/			
	%	%	%	%	%	%			
Alumni Association									
	21	26	26	7	20	100			



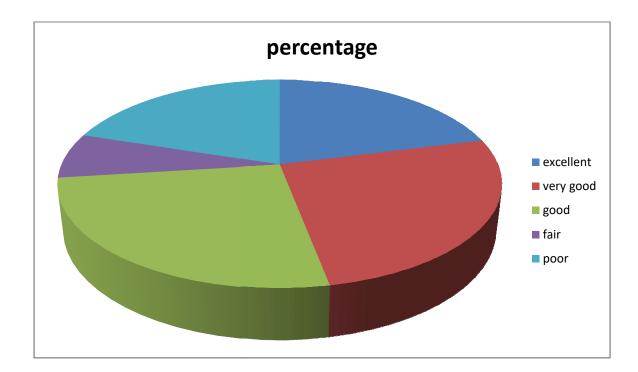
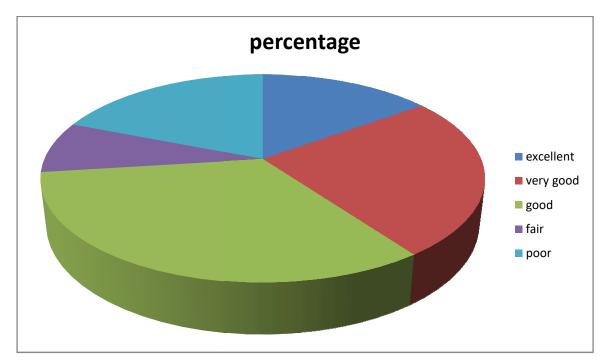


Table 1
---------

Percentage of Resp	onses of Item 13
--------------------	------------------

Items			Responses							
	Excellent	Very Good	Good	Fair	Poor	Total				
13										
	%	%	%	%	%	%				
Quality of support materials										
	15	25	33	8	19	100				



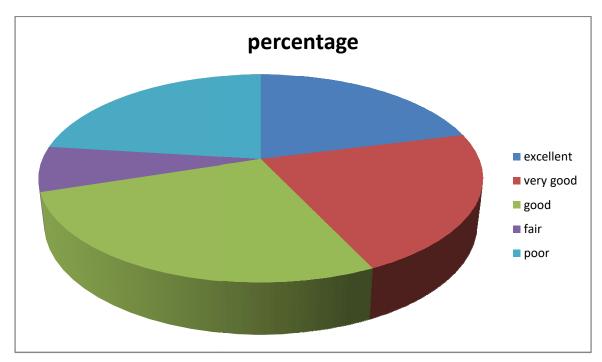


#### Table 14

Item	Responses							
	Excellent	Very Good	Good	Fair	Poor	Total		
14								
	%	%	%	%	%	%		
Project Guidance								
	21	22	27	7	23	100		

#### Figure 14

Graphical Representation of Table 14



### **Findings:**

Alumni are satisfied with -

- Admission procedure.
- Fee structure.
- College ambience.
- Environment of college.
- Faculty of the college.
- Infrastructure facilities
- Alumni association.
- Project guidance.

Alumni are not satisfied with-

- Canteen facilities.
- Hostel facilities.
- Training and placement.
- Toilet facilities.

## Action taken by the institution on the basis of feedback given by Alumni:

<u>Action 1:</u> canteen is renovated.

Action 2: various programmes for training and placement for students are organized.

Action 3: hostels renovation is under construction.

#### **Conclusion:**

Feedback of students, teachers, non-teaching staff and alumni all are very important for the upgradation, development and improvement of the college. Therefore all the feedback are collected, analyzed and on the basis of findings and suggestions of the feedback necessary action are taken by the institution.